Конструкция To Be Going To

урок английского языка в 5 классе по УМК М.З. Биболетовой «*Enjoy English – 5-6*»

Презентацию разработала учитель английского языка МОУ СОШ № 30

Ремизова И. А.



- Practice the sounds and words
- Check up your homework
 - Review the verb To Be
- Learn the new structure "To Be Going To" and practice it

Let's practice the sounds and words Read and translate in chain

- [ju:] news, good news, what news, students, you, do you know
- [ei] stay, pay, educational, pay for the educational and social programmes, State, the British Local State School
- [i] trip, British, families, British families, responsible, tickets, responsible for the tickets, Stephen, Mr Stephen Wooding, Zimin, Mr Zimin





To Be Going To


 Собираться что-либо сделать или куда-то.

Спряжение глагола То Ве

- I am
- He, She, It is
- We, You, They are

To Be Going to + глагол собираться что-либо сделать

- I am going to play football.
- He is going to play football.
- We are going to play football.





let's practice: put "am, is, are."

- She is going to read a book.
- He .is going to buy the tickets.
- I am going to drink coffee.
- We are going to play tennis.
- They <u>are</u> going to stay home.

Make up your own sentences using these verbs:


- stay home
- arrange a picnic
- buy a car
- pay for the social programme
- visit Great Britain



To Be Going to:

negative (-) and interrogative (?)

- + I am going to play football.
- I am not going to play football.
- ? Am I going to play football?



Answer my questions:

- Are you going to?
- Yes, I am. I am going to
- No, I am not (I'm not).
 - I'm not going to

Now let's work in pairs






Answer my questions:

- Are you going to?
- Yes, I am. I am going to
- No, I am not (I'm not).
 - I'm not going to





Make up 3 sentences using "to be going to " (use am, is, are). Make them negative and interrogative.

Example:

- + He is going to write a letter.
 - He is not going to write a letter.
 - ? Is he going to write a letter?

Home work





- . Р. 29 рамочка*
- -В пепради*

Будь вежлив и не забывай, прощаясь говорить GOOD-BYE!

The lesson is over



Thank you for your work!