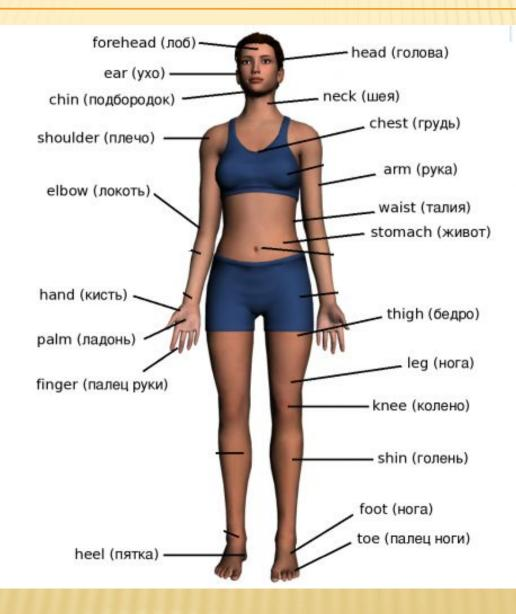
## BODY<sup>~</sup>S PARTS. PREPARING FOR THE PROJECT.

<u>PLAN:</u> - REPEAT THE WORDS; - WHAT PARTS OF BODY CAN BE; - ABOUT WHAT THINGS YOU MUST WRITE IN THE PROJECT;

## PARTS OF THE BODY:



WHAT EARS CAN BE? -big -little -short -long



WHAT NECK CAN BE? **little** -short -long shapely



WHAT FACE CAN BE? round oval pleasant good looking




WHAT LIPS AND TEETH CAN BE? •big **small** pink pleasant red white



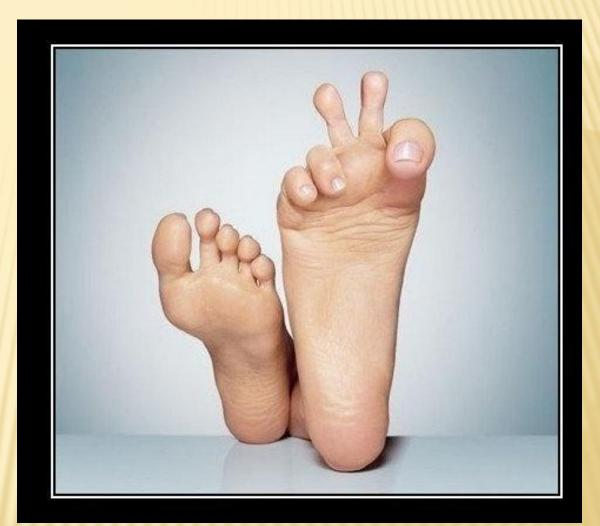
## WHAT EYES CAN BE? -dark

bright
grey
blue
brown
green
big
small

-round



WHAT FEET CAN BE? •big -small -short -long




WHAT NOSE CAN BE? •big -small turned-up •straight



WHAT HAIR CAN BE? •short -long straight •soft •fair •curly brown black



WHAT ARMS CAN BE? shapely -thin Iong stout



WHAT BODY CAN BE? stout -long short slim shapely



WHAT LEGS CAN BE? •long •short •shapely



WHAT HEAD CAN BE? round •oval big **·**little



## **PROJECT** « **APPEARANCE** «

- WHO IS (SHE) HE? (GIRL, MAN, BOY, WOMAN)
- HIS (HER) AGE
- HIS (HER) PROFESSION
- HOW IS HE (SHE) LOOKING

- HIS (HER) CHARACTER

-HIS (HER) DRESS